

Webkey Account

How to create a Webkey account with your Webkey Access Code



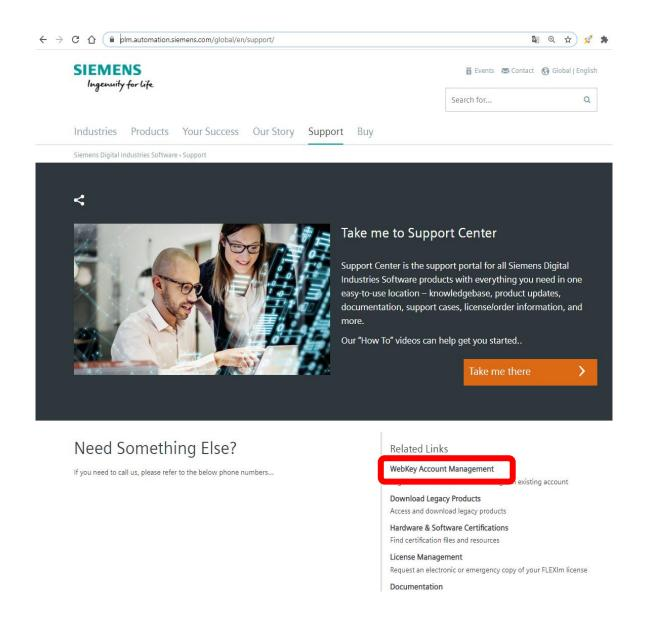
BCT Technology AG Im Lossenfeld 9 D-77731 Willstätt

Tel. +49 7852 996-0 Fax +49 7852 996-100 info@bct-technology.com www.bct-technology.com



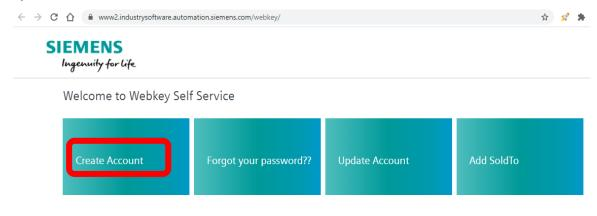
1 Create your own Webkey Account

- In order to create your Siemens Webkey-Accounts, please open the Siemens GTAC Portal Link: https://www.plm.automation.siemens.com/global/en/support/
- 2) Please select: "WebKey Account Management"





- 3) A new page or tab opens.
- 4) Please select: "Create Account"



©2020Siemens Digital Industries Software Unternehmensinformationen Cookie-Richtlinien Datenschutzrichtlinien Nutzungsbedingungen Digitales Zertifikat Missbrauch melden



5) A new window opens. Please enter your data here. Enter your Siemens Sold-To and your WebKey Access Code. These information can be found in the header of your license file.

(Only the most recent WAC code is valid / WebKey Access Code)

SIEMENS

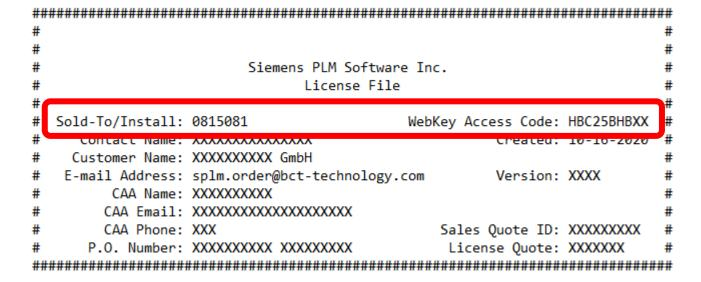
Ingenuity for life

Create Account

First Name*	
Last Name*	
International Dial Code	·
Phone Number	
Email Address*	
Password*	
Verify Password*	
SoldTo	
Webkey Access Code	
	Create Account

© 2020 Siemens Digital Industries Software Inc.

Corporate Information Cookie Policy Privacy Policy Terms of Use Digital ID Report Piracy





6) You will then receive the following information and must confirm your email address in the email message sent to you.

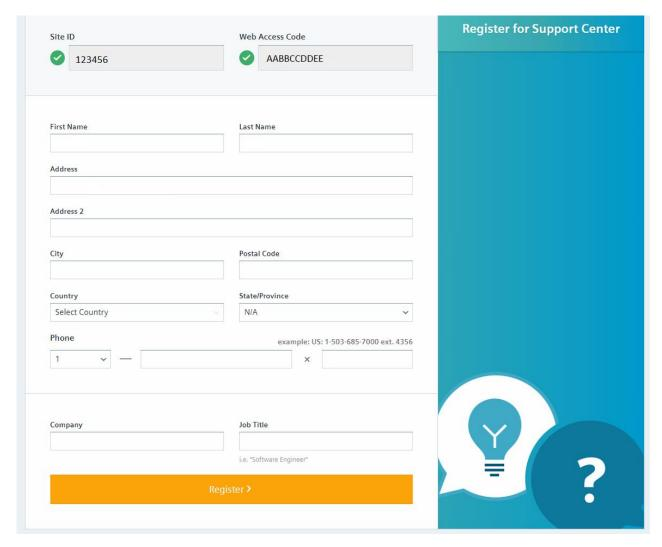
You have successfully created a new account. Please check your mail for activation URL to activate the account.

© 2021 Siemens Product Lifecycle Management Software Inc.

Corporate Information Cookie Policy Privacy Policy Terms of Use Digital ID Report Piracy



- 7) Please confirm you email address in the email as from Siemens as described.
- 8) A new form opens. Further information is requested.





9) The Side ID (the SoldTo) and the Web Access Code (the Webkey Access Code) must be entered again.

